HARR ROUGH TERRAIN FORKLIFT - 4WD



HARLO – since 1958 – The Industry Leader in Rough Terrain Forklifts Remarkable Quality and Manufacturing

The **12-FIVE** introduces **HARLO** into a larger capacity market. In addition to Agricultural applications, the performance of the unit can be utilized in construction, lumber/sawmill, forestry, metal, salvage yard, trucking, and rentals just to name a few.

Standard Options

When you want the fastest on the job site at 27.4 mph, or utilizing our generous 35 GPM main pump to lift at 96.3 fpm (15' 2 stage mast) and 144.4 fpm (22' 3 stage mast), multitasking with amazing agility at 11.2" of ground clearance, turning at an 11' radius, HARLO is second to none! The internal wet brake and holding brake give stopping and holding power for all applications.

Exceptional Features

Smooth shifting is accomplished with our 4-speed manual transmission. Standard mast options of 15' two-stage and 22' three-stage lift your load with ease. The John Deere 74HP Diesel engine is low maintenance, fuel efficient, provides plenty of power, and has faster response times.

HP12500 Rough Terrain Forklift Specifications


Engine

Model

Type Cylinders Displacement Fuel Injection Fuel Tank Capacity Cooling Max Speed (eng) Idle Speed (eng) Horse Power Maximum Torque Water Pump Style Engine Oil

Mast

Forward Tilt Backward Tilt Side Shift Load Cushioning John Deere – 4045TI530 Tier 4 Final Emission Certified 4 Cycle Turbocharged Diesel 4 275 CID Electronic Ultra Low Sulfur Diesel 24 Gallons Liquid Cooled 2400 RPM 900 RPM 74 HP @ 2400 RPM 224 ft/lb @1600 RPM Integral SAE 15-W40



Tires

Front	19.5LR24
Rear	12R16.5

10 Degrees 7.5" Total - 3.75" Left / 3.75" Right Optional Accumulator

35 Degrees

Mast Configurations

<u>Lift Height</u>	Carriage Type	Carriage Width	<u>Stages</u>	Lowered	Extended	Capacity @ 24" Load Center	<u>4WD Weight</u>
15' Roller	Notch ITA	60", 72", 84", 96"	2	125″	212″	12500lbs to 15'	19,100 lbs
22' Roller	Notch ITA	60", 72", 84", 96"	3	125″	300″	12500lbs to 12'	20,100 lbs

6000lbs to 22'

Electrical

Voltage 12 Volts Alternator 95 Amps Battery 950 CCA Power Plugs 12V (Single) USB (Dual)



Warning Lights

Equipped with digital screen

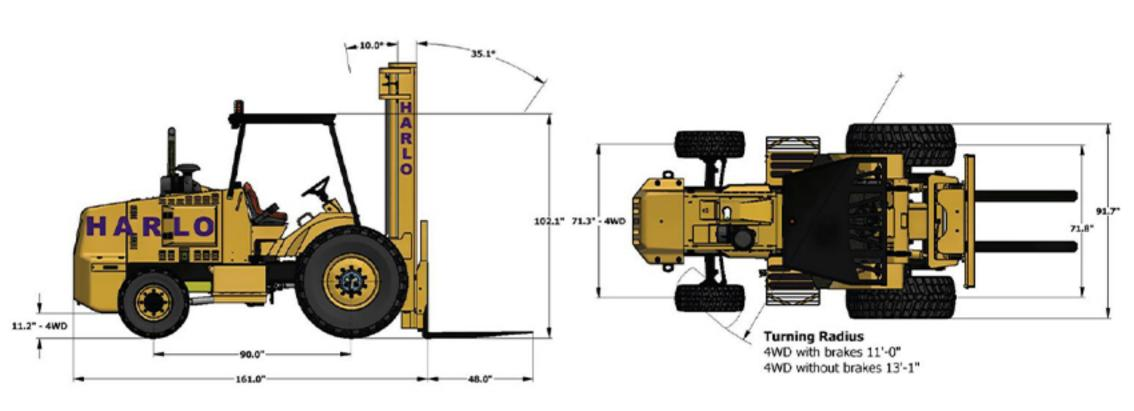
Audible Alarm

Backup Alarm - HORN


Operator Environment

Standard Safety: Adjustable Seat Cushion – Rear View Mirror – Seatbelt – FOP Overhead Guard – See-thru Mast – A.N.S.I. B56.6 Safety Compliant **Gauges**

Fuel Level – Hour Meter – Voltmeter – Coolant Temperature – Tachometer – Oil Pressure



Dual Battery



Swivel / Suspension Seat



Enclosed Cab





Bin Clamp



Air Conditioner



Harlo.com



LED Light Guards



Integrated Fork Positioner



Cab Heater



Engine Air PreCleaner



Turn Signal Package



Radio



Harlo Facebook



Accumulator



Fire Extinguisher



Engine Block Heater

